



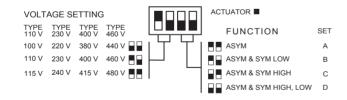
3-PHASE SEQUENCE CONTROL & PHASE MONITORING RELAY

3 wire: PAHA & PAHI 4 wire: PAMA & PAMI

FEATURES

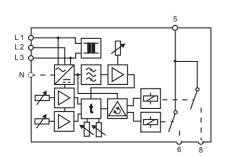
- Active contact function for both phase sequences with two relays
- Detects phase sequence, phase failure, phase regeneration and phase loss in three-phase mains
- High sensitivity for the protection of installations, control gear, motors and power transformers
- Time delay on and off individually adjustable.
 PAHI and PAMI includes a true time delay independent of the power supply
- Insensitive to harmonics and spikes as the detection system includes a narrow band pass filter
- Adjustable set points with individual adjustments for unbalanced and balanced under and over voltage settings
- · Function setting with DIP-switch
- 12 standard mains voltages covered by just 4 units
- LED indication of the state of input, relay and timing function

PROGRAMMABLE FEATURES



CONNECTION DIAGRAM

35mm Rail mounting



With correct Voltage
Phase Relay
Sequense Contact
L1-L2-L3: 5-6 on
L3-L2-L1: 5-8 on

Description:

The PAHA & PAHI are 3 wire relays for sequence control and phase monitoring. The PAHI includes a true time delay. The PAMA & PAMI are 4 wire relays for sequence control and phase and neutral monitoring. The PAMI includes a true time delay.

The phase sequence and phase and neutral monitoring relays are designed for applications where the sequence of a three-phase system needs to be controlled. In addition to the sequence control the relays monitors the three-phase system for phase unbalance, and according to the selected setting, they can further monitor balanced under or over voltage, as well as both under and over voltage. The relays work in "fail-safe" mode and the 35mm modules need no external power supply. If an external stable power supply is available, the 45mm modules offer separate terminals for the internal power.

Unbalance, due to phase angle and phase voltage deviation, is very accurately measured by measuring the inverse phase system relatively to the main system. The method is independent of the actual balanced voltage and perfect for the protection of three-phase motors, generators and transformers. The measuring system is insensitive to higher harmonics and secures the relays from false triggering due to "noisy" power lines. As the measuring system includes the phase angles in the measurement, it provides full protection against regenerated phases. Balanced voltage is measured by adding the three individual rectified phase voltages.

Operation:

Under normal phase conditions the green input LED is on and one of the sequence sensitive relays will be energized, indicated by a yellow LED. The yellow LED, next to the description, shows the sequence of the three-phase system. If there is a phase deviation beyond one of the set levels, the failure will be detected, and the red input LED will go on. During the set delay period the yellow timing LED for off delay will be on. At the end of the timing period the relay will drop out and only the red input LED will stay on. If the common phase voltage drops below -40%, the relay will drop out, even if the under voltage detection is disabled. If the phase or the separate supply voltage is lost, the relay and all LED's will de-energize with out delay for PAHA and PAMA. The PAHI and PAMI will be able to hold the relays for more than 6 sec.

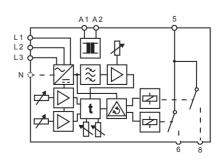
Application:

To prevent motors from rotating in the wrong direction and being switched on to a faulty supply. Motor protection by controlling the direction of rotation and on-off switching depending on supply conditions. E.g. pumps, compressors, ventilators and refrigerators. Automatic control of phase sequence and monitoring of phase and neutral voltages in mobile equipment like refrigerated containers, control and distribution panels and machines used on building sites and on service jobs.

45mm Rail Mounting

Tel.: +45 4485 8000

Fax: +45 4485 8005



Web:

Mail:

SPECIFICATIONS

MEASURING CIRCUIT

Type B110: 100, 110 and 115 Phase to phase voltage Type B230: 220, 230 and 240 Selectable by DIP switch Type B400: 380, 400 and 415

Type B460: 440, 460 and 480

100 < U_N < 200 V Input resistance 300 kΩ 500 kΩ 200 < U_N < 480 V

45 to 66 Hz Frequency range

Unbalance sensitivity * Adi. 5 to 25 %

Balanced under voltage Approx. - 40 % A - Function

Adj. 0 to - 20 % B - & D - Function C - & D - Function Adj. 0 to + 20 %

Balanced over voltage

Differential 2 % of U.

Unhalance

Balanced 2 % of U,

* Unbalance is defined and tested by varying one phase against neutral keeping the two other phases on nominal value against neutral. The 4-wire units PAMA & PAMI are further tested for the same sensitivity by

varying neutral, keeping the three phase to phase voltages on nominal values.

PERFORMANCE PARAMETERS

TIMING

100 to 500 msec. depending on fault Response time

Approx. 100 msec. with drop out

Time range during run Separate On and Off delay

0 - 10 sec. adjustable

PAHI & PAMI > 6 sec. at total supply loss True time delay

ELECTRICAL

Typical: ± 0.02 % / °C Temp. dependence

Supply dependence Typical: \pm 0.01 % / Δ U

OUTPUT Relay, 2 NO (moving contact connected)

Contact rating 6 A, 250 VAC, 1500 W

30 Million operations Mechanical life

SUPPLY AC voltage from L1 & L3

AC supply range 110 V (From 80 to 138 V) 230 V (From 176 to 288 V) with transformer Standard voltage

400 V (From 304 to 498 V) 460 V (From 352 to 576 V) AC/DC voltage from A1 & A2

24 to 480V can be specified

45 to 440 Hz AC frequency range

Power consumption 4 VA, 2 W

GENERAL

Temperature range - 25 °C to + 55 °C ambient Un to 90 % RH non-condensing Humidity Dielectric test voltage Coil to relay contacts 4000 VAC

Weight 0.22 ka

Directive 2002/95/EC of

International Standards

27 January 2003

EMC directive 89/336:

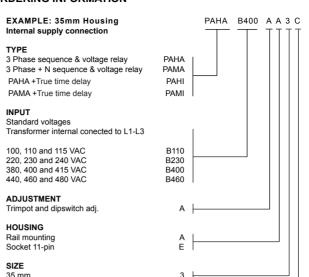
Emission and

Immunity

EN50283:2000 EN61000-3-2 EN61000-3-3

Electrical Relays EN60255 Low voltage directive 73/23:

ORDERING INFORMATION



C F

C F

EXAMPLE: 45mm w/socket External supply connections

CODE END

TYPE 3-Phase sequence & voltage relay
3-Phase + N sequence & voltage relay PAHA +True time delay PAMA +True time delay INPUT standard voltages

100, 110 and 115VAC 220, 230 and 240VAC 380, 400 and 415VAC 440, 460 and 480VAC (Other voltages on request)

10.0 to 99.9 V 100. to 999. V

SUPPLY

AC with transformer

AC/DC with switch mode supply

SUPPLY VOLTAGE 18-360VDC and 20-240VAC From

19.2 to 28.8 VAC 38.4 to 57.6 VAC From From 80 to 138 VAC From 176 to 288 VAC 304 to 498 VAC From

From 352 to 576 VAC (Other voltages on request)

ADJUSTMENT Trimpot and dipswitch adj.

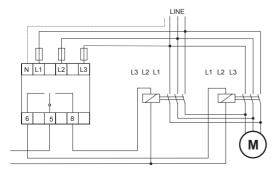
HOUSING

Rail mounting 45mm wide Socket 11-pin 35mm wide

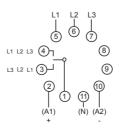
CODE END

PAHA 4002 B 230 A A4C PAHA PAMA PAHI PAMI 110 230 400 460 1 E400 B024 B048 B110 B230 B400 B460

APPLICATION DIAGRAM



SOCKET MOUNTING*



*CE up to 230V phase to phase voltage