UC-5100 Series

 Arm-based DIN-rail wireless-enabled industrial computer with 4 serial ports, 2 LANs, 2 CANs, 4 DI/DOs



- > ARMv7 Cortex-A8 1000 MHz processor
- > Dual auto-sensing 10/100 Mbps Ethernet ports
- > 4 software-selectable RS-232/422/485 ports supporting all signals
- > Dual CAN ports with Industrial CAN 2.0 A/B protocol supported
- > Moxa Industrial Linux with 10-year superior long term support
- > Mini PCle socket for Wi-Fi/Cellular module
- > Micro SD socket for storage expansion
- > Supports TPM v2.0 (optional)
- > -40 to 85°C wide temperature range and -40 to 70°C with LTE enabled
- > IEC 61000-6-2/6-4 standards for harsh industrial environments



Introduction

The UC-5100 Series embedded computers are designed for industrial automation applications. The computers feature 4 RS-232/422/485 full signal serial ports with adjustable Pull-High/Pull-Low resistors, dual CAN ports, dual LANs, 4 digital input channels, 4 digital output channels, USB, and a SD socket in a compact, front-end access housing.

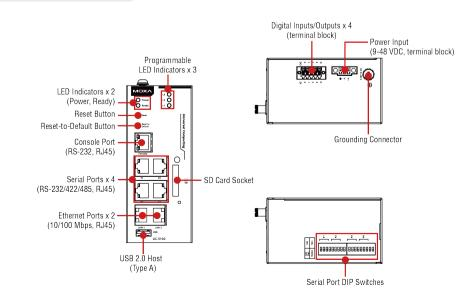
To fulfill various industrial applications, the UC-5100 Series computing platform provides models with dual CANopen protocol supported CAN ports and mini PCIe socket for wireless connection featuring a dual SIM design for network redundancy.

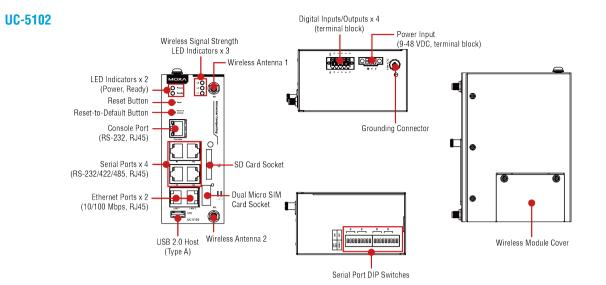
The UC-5100's vertical DIN-rail form factor makes it easy to install the computers in a small cabinet. This space-saving solution also facilitates easy wiring, making the UC-5100 a great choice as front-end embedded controllers for industrial applications.

Furthermore, all models are equipped with Moxa Industrial Linux for users to enjoy its superior long term support operating system as well as the optimized software features.

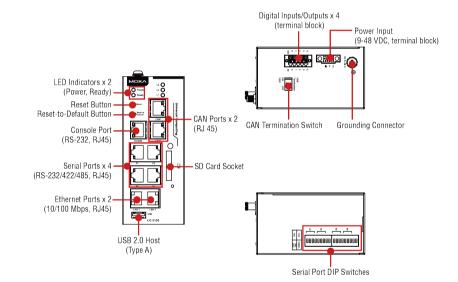
Appearance

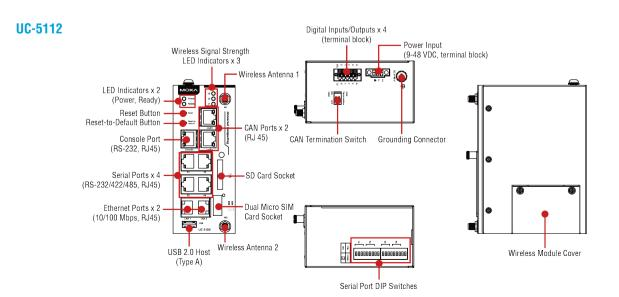
UC-5101



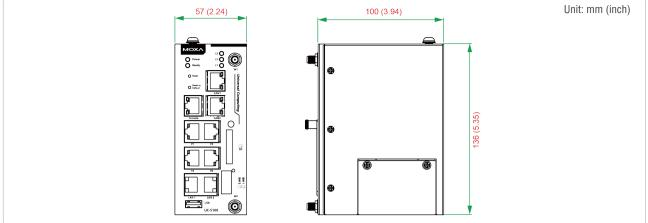


UC-5111





Dimensions



Hardware Specifications

Computer

CPU: ARMv7 Cortex-A8 1000 MHz **OS (pre-installed):** Moxa Industrial Linux (Debian 9, Kernel 4.4) DRAM: 512 MB DDR3 SDRAM USB: USB 2.0 hosts x 1, type A connector

Storage

Built-in: 8 GB eMMC flash with OS pre-installed Storage Expansion: SDHC/SDXC socket for storage expansion

Other Peripherals

TPM: v2.0 by request (SPI interface)

Ethernet Interface

LAN: 2 auto-sensing 10/100 Mbps ports (RJ45) Magnetic Isolation Protection: 1.5 kV built-in

Serial Interface

Serial Standards: 4 RS-232/422/485, software selectable port (RJ45) Console Port: RS-232 (TxD, RxD, GND), 4-pin pin header output (115200, n, 8, 1)

Serial Communication Parameters

Data Bits: 5, 6, 7, 8 Stop Bits: 1. 1.5. 2 Parity: None, Even, Odd, Space, Mark Flow Control: XON/XOFF, ADDC® (automatic data direction control) for RS-485

Baudrate: 300 bps to 921.6 kbps

Serial Signals

RS-232: TxD, RxD, RTS, CTS, DTR, DSR, DCD, GND RS-422: TxD+. TxD-. RxD+. RxD-. GND RS-485-4w: TxD+, TxD-, RxD+, RxD-, GND RS-485-2w: Data+, Data-, GND

Digital Input

Input Channels: DI x 4 Input Voltage: • Logic 0: 0 to 0.8 V

• Logic 1: 2.0 to 5.5 V **Digital Output**

Output Channels: D0 x 4 Output Current: 24 mA **Output Voltage:**

• Logic 0: 0 to 0.55 V • Logic 1: 2.5 to 3.3 V

LEDs

System: Power x 1, Ready x 1

LAN: LED located on the RJ45 connector, 10M/Link x 1, 100M/Link x 1 Serial: TxD x 1, RxD x 1

Signal Strength / Programmable: L1, L2, L3 (LEDs located on the RJ45 connector)

Switches and Buttons

Push Button: Initially configured to reboot and to reset the device to factory defaults

Dip Switch: For configuring the serial port Pull-High/Pull-Low resistors and CAN port termination

Physical Characteristics

Housing: SECC + AI 5052 Weight: 600 g (1.32 lb) Dimensions: 57 x 136 x 100 mm (2.24 x 5.35 x 3.94 in) Mounting: DIN rail, wall (with optional kit)

Environmental Limits

Operating Temperature: Standard Models: -10 to 60°C (14 to 140°F) Wide Temp. Models: • Product only: -40 to 85°C (-40 to 185°F)

- With LTE accessory: -40 to 70°C (-40 to 158°F)
- With WiFi accessory: -10 to 70°C (14 to 158°F)

Storage Temperature:

Standard Models: -20 to 70 °C (-4 to 158°F) Wide Temp. Models: -40 to 85°C (-40 to 185°F) Ambient Relative Humidity: 5 to 95% (non-condensing) Anti-Vibration: 2 Grms @ IEC 60068-2-64, random wave, 5-500 Hz, 1 hr per axis (without any USB devices attached) Anti-Shock: 20 g @ IEC 60068-2-27, half sine wave, 11 ms

Power Requirements

Input Voltage: 9 to 48 VDC (3-pin terminal block, V+, V-, SG) Input Current: 0.95 to 0.23 A Power Consumption: 6 W (without cellular module and external USB

device attached)

Standards and Certifications

Safety: UL 60950-1, IEC 60950-1, EN 60950-1 EMC: EN 55032/24, EN 61000-6-2/6-4, RCM, VCCI, EAC EMI: CISPR 32, FCC Part 15B Class A EMS: IEC 61000-4-2 ESD: Contact: 4 kV; Air: 8 kV IEC 61000-4-3 RS: 10 V/m IEC 61000-4-4 EFT: Power: 2 kV; Signal: 1 kV IEC 61000-4-5 Surge: Power: 2 kV; Power: 0.5 kV; Signal: 1 kV IEC 61000-4-6 CS: 10 V IEC 61000-4-8 Green Product: RoHS, CRoHS, WEEE Reliability

Alert Tools: External RTC (real-time clock) Automatic Reboot Trigger: External WDT (watchdog timer) Warrantv Warranty Period: 5 years

Details: See www.moxa.com/warranty

Software Specifications

Linux

OS: Moxa Industrial Linux (Debian 9) Kernel: GNU/Linux 4.4 CIP System Shell: DASH (default), BASH Text Editor: vim, nano File System: JFFS2, NFS, Ext3, Ext4, VFAT, OverlayFS, NTFS Internet Protocol Suite: TCP, UDP, IPv4, IPv6, SNMPv2, v3, ICMP,

ARP, HTTP, CHAP, PAP, DHCP, NTP, NFS, SSH, PPP, SFTP, RSYNC, SSL, SCP

Programming Language Support: PHP, Perl, Python Internet Security Suite: OpenVPN, Netfilter/iptables, IPsec Cryptographic Hardware Accelerators: AES, SHA, OpenSSL, random generator

Web Server (Apache): Allows you to create and manage web sites; supports PHP and XML

Terminal Server (SSH): Provides secure encrypted communications between two untrusted hosts over an insecure network

Cellular Networking:

WVDIAL: Point-to-Point Protocol dialer that dials a modem and starts
 pppd to connect to the Internet

 QMI (Qualcomm MSM Interface): Glib-based library for talking to WWAN modems and devices that speak the Qualcomm MSM Interface (QMI) protocol

Modem Manager

Cellular Management Utility

Ordering Information

• Wi-Fi Management Utility

Application Development Software:

- Toolchain ARM GNUeabihf 6.3
- GNU C/C++ cross-compiler
- GNU C library
- · GDB source-level debugging server

Moxa Industrial Linux

Long-Term Support: Moxa Industrial Linux allows users to keep the same kernel version and Debian user space without needing to upgrade the entire system frequently. In addition, subscription services for each major release of Moxa Industrial Linux, throughout its 10-year life-cycle phase, provide security updates and bug fixes.

Robust File system: The OverlayFS robust file system integrated into Moxa Industrial Linux provides extra protection during firmware upgrades and downgrades.

Cybersecurity:

• Moxa Industrial Linux comes with a built-in utility that helps developers implement a cybersecurity protection mechanism based on IEC 62443-4-2 international standards.

• Security Update of Existing Software Packages: All software packages installed on the UC-5100 Series can be automatically updated using Debian Linux's Advanced Packaging Tool (APT) server or Moxa's server

Real COM Mode: Support NPort's Real COM mode driver to communicate with NPort device servers

Model	CPU	RAM	Storage	Ethernet	Serial	CAN	microSD	USB	Mini PCle	Operating Temperature
UC-5101-LX	1 GHz	512 MB	8 GB	2	4	-	1	1	-	-10 to 60°C
UC-5102-LX	1 GHz	512 MB	8 GB	2	4	-	1	1	1 (dual sim socket)	-10 to 60°C
UC-5111-LX	1 GHz	512 MB	8 GB	2	4	2	1	1	-	-10 to 60°C
UC-5112-LX	1 GHz	512 MB	8 GB	2	4	2	1	1	1 (dual sim socket)	-10 to 60°C
UC-5101-T-LX	1 GHz	512 MB	8 GB	2	4	-	1	1	-	-40 to 85°C
UC-5102-T-LX	1 GHz	512 MB	8 GB	2	4	-	1	1	1 (dual sim socket)	-40 to 85°C
UC-5111-T-LX	1 GHz	512 MB	8 GB	2	4	2	1	1	-	-40 to 85°C
UC-5112-T-LX	1 GHz	512 MB	8 GB	2	4	2	1	1	1 (dual sim socket)	-40 to 85°C

Continual Accessories (can be purchased separately)

Power Adapters, Power Cords

Model Name	Package Contents	Description		
PWR-24270-DT-S1	• 1 x Power adapter	Power adapter for testing and system development indoors under ambient temperature conditions (input: 100 to 240 VAC, 50 to 60 Hz, 1.5 A; output: 24 VDC, 2.7 A, 60 W)		
PWC-C7US-2B-183	• 1 x Power cord	10 A/125 V North American (US) power cord, 183 cm		
PWC-C7EU-2B-183	• 1 x Power Cord	10 A/250 V Continental European (EU) power cord, 183 cm		
PWC-C7UK-2B-183	• 1 x Power Cord	10 A/250 V United Kingdom (UK) power cord, 183 cm		
PWC-C7AU-2B-183	• 1 x Power Cord	2.5 A/250 V Australian (AU) power cord, 183 cm		
PWC-C7CN-2B-183	• 1 x Power Cord	10 A/250 V China (CN) power cord, 183 cm		

Wireless Packages

Model Name	Package Contents	Description
UC-LTE-CAT1-EU	 1 x Cellular module 2 x Mini PCI/e mount screw sets 	LTE regions: Asia, Europe Penta-Band LTE: Bands 1, 3, 8, 20, 28* (700*, 800, 900, 1800, 2100 MHz), Dual-Band GSM 900 and 1800 MHz
UC-LTE-CAT1-AUS	 1 x Cellular module 2 x Mini PCI/e mount screw set 	LTE regions: Australia, New Zealand Quad-Band LTE: Bands 3, 5, 8, 28 (1800, 850, 900, 700 MHz), Tri-Band UMTS: Bands 1, 5, 8 (WCDMA/FDD 2100, 850, 900 MHz)
UC-LTE-CAT4-CN	 1 x Cellular module 2 x Mini PCI/e mount screw set 	LTE(FDD): B1,B3,B8; LTE(TDD): B39,B40,B41(38), all bands with diversity DC-HSPA+: B1,B9,B5,B8; TDS: B34, B39, all bands with diversity GSM: 1800/900MHz
UC-WiFi-USB	 1 x WiFi module 2 x Mini PCI/e mount screw set 	Operating Frequency: 802.11 ac/a/b/g/n ISM Band 2.412 GHz to 2.472 GHz, 5.180 MHz to 5.825 MHz (Subject to local regulations) Modulation: 802.11b: DSSS (DBPSK, DQPSK, CCK) 802.11a/g: OFDM (BPSK, QPSK, 16-QAM, 64-QAM) 802.11n: OFDM (BPSK, QPSK, 16-QAM, 64-QAM) 802.11ac: OFDM (BPSK, QPSK, 16-QAM, 64-QAM, 256-QAM

Antennas and Internal Antenna Cables

Model Name	Package Contents	Description
ANT-WDB-ARM-0202 plus ADP	1 x WiFi antenna1 x SMA adapter	1.8/1.8 dBi, RP-SMA (male) antenna with 1 SMA adapter
ANT-LTE-OSM-03-3m BK	• 1 x LTE antenna	Multi-band antenna that covers 700-2700 MHz. Specially designed for 2G, 3G, and 4G applications. Magnetic mounting is available.
ANT-LTE-ASM-04 BK	• 1 x LTE antenna	LTE Stick antenna that covers 704-960/1710-2620 MHz providing omnidirectional radiation with a gain of 4.5 dBi.
ANT-LTE-ASM-05 BK	• 1 x LTE antenna	LTE stick antenna that covers 704-960/1710-2620 MHz with a gain of 5 dBi.
ANT-LTE-OSM-06-3m BK MIMO	• 1 x LTE antenna	Multi-band antenna that covers 700-2700/2400-2500/5150-5850 MHz frequencies. Screw-fastened mounting and full IP67 waterproofing are available.
SMA-Adapter	• 1 x SMA adapter	SMA Adapter to convert to SMA male connector

Mounting Kits

Model Name	Package Contents	Description
DK-UC-5000	DIN-rail Mounting kit x 1Screws x 4	DIN-rail Mounting kit with screws
WM-UC-5000	Wall Mounting kit x 2Screws x 4	Wall Mounting kit with screws

Package Checklist

- UC-5100 embedded computer
- Power jack
- Console cable
- Quick installation guide (printed)
- Warranty card